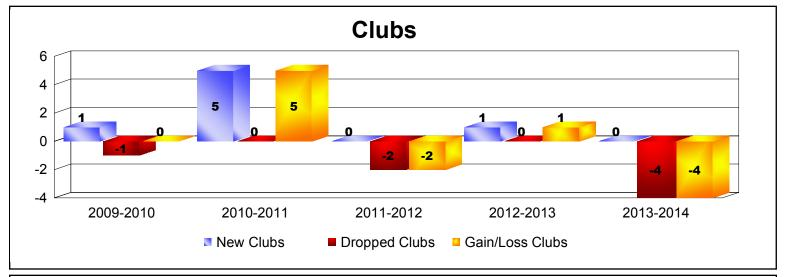
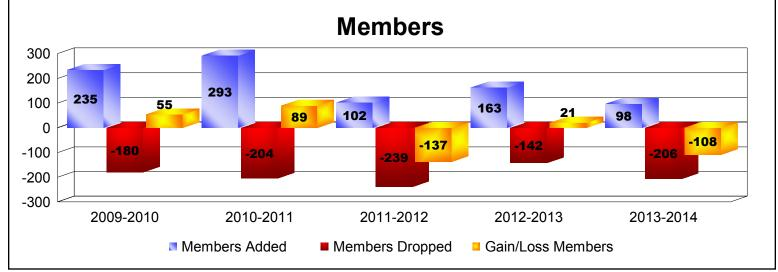
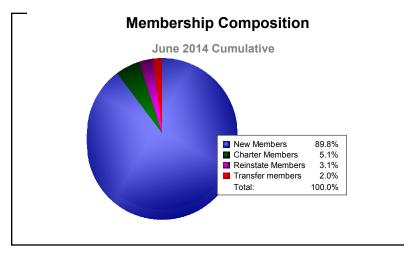
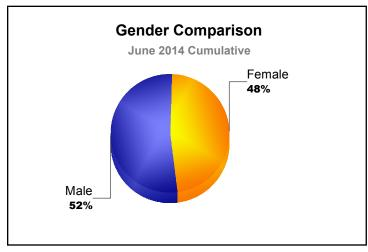
District F 1 As of June 2014 Cumulative

Year	New Clubs	Dropped Clubs	Gain/ Loss Clubs	New Members	Charter Members	Reinstate Members	Transfer Members	Total Member Added	Total Members Dropped	Gain/ Loss Members
2009-2010	1	-1	0	183	20	29	3	235	-180	55
2010-2011	5	0	5	147	117	20	9	293	-204	89
2011-2012	0	-2	-2	72	12	15	3	102	-239	-137
2012-2013	1	0	1	125	26	10	2	163	-142	21
2013-2014	0	-4	-4	88	5	3	2	98	-206	-108
Average	1	-1	0	123	36	15	4	178	-194	-16









MBR0065 Page 1 of 1 9/2/2014 12:32:36PM